


Annual Forages Brassicas and small grains planted to extend the grazing season Annual grasses are used to fill in during the "summer slump" and the ends of the grazing season Fit into a crop rotation following corn silage harvest Reduce feed costs

Brassicas • Establish on well-drained soils • Can be seeded by broadcast, conventional tillage, or no-till • Should be planted in 6-8 in rows • Strip grazing is the most effective way to graze • Allow 6-10 inches of stubble for regrowth









Sorghum-Sudangrass

- Summer annual grass that is easier to establish than WSG
- Follows the same growth pattern as WSG
- Seed at 50-75 lbs/ac
- Graze between 18-30 inches in height
- Stock animals to graze grass down in less than 10 days
- Prussic acid can be a problem
 - Don't graze during drought or frosts
 - Always graze at 18" or higher

Pearl Millet | Control of the contr


Pearl Millet

- · Graze in at 18-24 inches, out at 8 inches
- Clip to discourage seed head production and encourage regrowth
- More widely grown in the South
- High drought tolerance
- · Doesn't produce prussic acid
- Seed can be broadcast or drilled, in narrow or wide rows. Plant at a soil depth of ½ to 1 inch

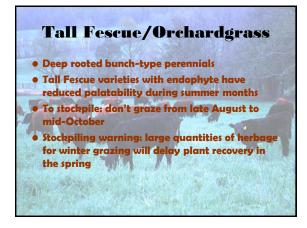




wheat, barley, rye, triticale October to December and March to April Graze at 8" - remove at 3-4" Late August seeding(3bu/acre + 40lbs N/acre) Forage is high in protein and low in fiber In the spring, if harvesting for grain, stop grazing when plants start to grow erect, right before jointing




















THE PERSON NAMED IN		
	Species	Tons DM per Acre
	Brassicas	1-5
	Corn	3-4
	Corn Stalks	3-6
	Oats	2-4
	Rye	2-3
	Sorghum-Sudangrass	3-8



Pasture Walk • Grazing winter cereal grains and how they fit into a rotation with other annual forages, compliment perennial pastures, and extend the grazing season. • April 9th at 10AM • Matt Bomgardners Farm - 970 North Route 934, Annuille, PA 17003. • For more information call 717-222-0059.